

September 2011 www.gbflycasters.org

President's Message

by Dennis Baker, GBF President

This month I want to share opportunities for you to get involved with club activities such as the Annual Fund Raising Dinner. The committee meets on Wednesday evenings once a month at Raley's on Douglas Blvd. in Granite Bay at 7:00 PM from now until May. The committee needs some new members with fresh ideas to join the committee for the 2012 event. Don't be bashful, put yourself out there and help GBF raise enough money to continue to operate the club and fund the much needed conservation and education activities Granite Bay Flycasters is known for.

Besides the Annual Dinner, please consider volunteering to staff the GBF Booth at the 2012 ISE show in February. Tony Fabian is heading up the ISE Show, and would be glad to have your commitment to help as early as possible. The ISE Show is presently our only recruiting event of the year, and a strong showing of support speaks volumes to potential members visiting the booth.



Henry Sandigo is working hard to put together Conservation Projects for you all to participate in. Henry is also always looking for new committee members to assist in the identification of worthwhile projects and organizations to donate conservation dollars to. So, if you have an area of interest, join the Conservation Committee; they meet on the first Tuesday of each month at the Round Table Pizza in Granite Bay off Douglas Blvd. and Auburn/Folsom Rd. Just show up and be heard.

Don't just sit in your easy chair, come out and support GBF in one of the many activities sponsored by your fellow club members!

The Fishmaster's Corner

by Mel Odemar, Fishmaster

Last month I floated the idea of creating a website atlas of flyfishing locations fished by GBF members. The core of the atlas would be past fishout location data sheets with the addition of new locations fished by GBF members

	IN THIS ISSUE						
	Bridgeport Fishout	10					
	Calendar of Events	2					
	Classes and Clinics	5					
	Classifieds	9					
	Conservation Corner	3 - 4					
	Fishmaster's Corner	1					
	Fly Fishing Festival	6					
	Fly Tyers Corner	7 - 9					
	Monthly Program	2 - 3					
	Officers	12					
	President's Message	1					
	Upper Sac Fishout	11					
\							

that have not been fished by the club. The response has been encouraging, and thanks to Kent Ripley, the concept is off to a good start. Kent produced a list of fishouts going back to 2005, alphabetized by location. I counted 186 fishouts covering nearly 50 locations. Wow!!!

There's still a lot of work to be done, not all fishouts had data sheets, and we will need input from members on new sites. Despite my support for the effort, I do see a need to proceed cautiously. Realizing that anything on our website is accessible to the world, we don't want to give out too much information and attract added pressure to sensitive fishing spots. There is also the issue of liability. Might such an atlas of fishing locations put the club at legal risk should a non-GBF member get into trouble following our fishing guidance? I don't believe these issues are insurmountable, but I do believe that they need to be fully vetted before implementation. This has to be a club effort. Let me know what you think.

I can be reached at melodemar@sbcglobal.net.

September 2011 The Leader

$S\ E\ P\ T\ E\ M\ B\ E\ R^{-2\ 0\ 1\ 1}$									
SUNDAY	MONDAY	TUESDAY	WEDNESDAY	THURSDAY	FRIDAY	SATURDAY			
				1.	2.	3.			
4.	5.	7:00 PM Conservation Committee Meeting	7.	8. Monthly Meeting 7:00 PM		10. hout 9th - 11th shout 9th - 11th			
Bridgeport Fishout 9th - 11th Kings River Fishout	12.	13.	14.	Board Meeting 7:00 PM	16.	17.			
18.	Fuller Lake Fishout	20. Fly Tying Jam	21.	22.	23.	24.			
25.	26.	27.	28.	29.	30.				

Monthly Program Bill Carnazzo - Upper American River, Middle Fork, and North Fork Drainages

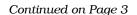


Our program for the September 8th meeting will be member Bill Carnazzo. Bill will present a program on the Upper American River, Middle Fork and North

Fork drainages. He will discuss the available streams to fish, seasonal timing, what fish to expect to catch, access, trails, environmental concerns, and safety issues. Bill's biographical information is detailed below.

Bill, who makes his home in Fores-

thill, California, has been fly fishing for nearly 50 years, and guides on the Upper Sacramento, Middle Fork American drainage (including the Middle Fork, Rubicon, the North Fork of the Middle Fork, Long Canyon Creek, Duncan Creek and all other streams and tributaries of this drainage), and North Yuba rivers. His guiding career began approximately 20 years ago when he bought his first home in Dunsmuir.





L³ Rods Custom Fishing Rods Supplies and Classes

Larry L. Lee 5645 St. Claire Way Citrus Heights, CA 95621

web: www.L3rods.com email: LLLEE@L3rods.com (916) 962-0616 O (916) 601-7853 C

Monthly Program - Continued from Page 2

Bill is the columnist for the "At the Vise" column in the California Fly Fisher magazine, and a master fly tyer who ties at many fly fishing shows; he also is responsible for the Fly-Tying How-To Center at the ISE show at Cal Expo each January. He was recently awarded the coveted "Ned Long Fly Tyer of the Year" award by the Northern California Council of the Federation of Fly Fishers. He has designed many original fly patterns that are known as "fish catchers," including Bill's Stick Caddis and other October Caddis imitations, as well as some unique stonefly and mayfly bugs. Bill also works part time at Kiene's Fly Shop in Sacramento, and teaches fly fishing courses at Sierra Community College. In addition to his regular column, he has authored a number of articles for The Sierra Fisherman, and for California Fly Fisher magazine on a variety of topics, the latest of which are on the Middle Fork American River drainage, the North Fork American drainage, short line nymphing gear and technique, and his series of five October Caddis patterns. He was a founding member of Granite Bay Flycasters and has been club president twice. When not guiding, Bill teaches fly tying, as well as on-stream clinics on nymphing and pocket water fishing.

Conservation Corner

Henry Sandigo, V.P. Conservation

Hello all you fishing folk. This is a note I sent out last year, however I think it's still relevant, because of the observations I've made in the last 3-4 weeks along the American and Sacramento rivers. In many places along the banks and at the bottom of our rivers, debris lies, (mostly cans, but a few bottles too and the inevitable wrappers from every burger/taco/pizza joint we buy this stuff from) this stuff is staring right at us. We need to make a stand, carry a bag with us and pickup what we can, carry it home and trash it.

I want to lead you to a few places you can get to electronically, places that are dedicated to conservation, and getting things done about our fishing holes. So, I am listing a bucket full of websites that you can save in your browser and go to when you have the time, to see how they are doing or how you can get involved.

TU Trout Unlimited, here, the stories cover places near and far, and the people that you may meet someday fishing at that special place you always wanted to fish at. http://www.tu.org/

Endangered Species Coalition - Find out what is happening to the protected wildlife in areas that you frequent, lived in or have known of. http://www.stopextinction.org/

NCCFFF - The Northern California Council serves the fish and fly fishers of the northern parts of California, Nevada, plus Hawaii and Guam These folks are the watch dogs of our local waters, communities, working hand in hand with many fly clubs to protect fish and fishing. http://www.nccfff.org/about-nccfff.html

McLoud River Keepers - This is a stewardship group made up of clubs, organizations, fishing companies,

guides, fishing folk. Their purpose is to protect the habitat of the McLoud, and protect the rights of fishers to a State licensed season.

http://www.mccloudriverkeepers.org/index.html

South Yuba Rivers Citizens League - Is a leading voice for protecting and restoring the Yuba River and the greater Yuba Watershed Foundation.

http://yubariver.org/

California Coastkeeper Alliance - CCKA coordinates, supports, and enhances the work of the local California Waterkeeper programs to provide a statewide voice for safeguarding California's waters, and its world-renowned coast and ocean, for the benefit of all Californians and for California's future.

http://www.cacoastkeeper.org/about

Kiene's

flyshop

Bill & Marilyn Kiene

2654 Marconi Avenue Sacramento CA 95821

916/486-9958 800/4000-FLY

email: info@kiene.com www.kiene.com September 2011 The Leader

Conservation Corner - Continued from Page 3

SalmonAID, is a non profit dedicated to restoring rivers, wild salmon species, and the communities that depend on them for survival.

http://www.salmonaid.org/

The Green Awards - Environmental community and Green Giant recognizing individuals making a difference in communities across the country. A good place to find whats happening.

https://www.thegreenawards.com/Default.aspx?v=45

Sacramento Area Flood Control Agency - To reduce flood risks, minimize impact on human safety, health and welfare and to preserve and enhance the environment amongst other things. They have a good environmental plan. http://www.safca.org/

Save the American River Association - A grass roots organization dedicated to protect, enhance wildlife habitat, fishery and resources of the American River Parkway. They have many events that keep the river area clean and beautiful for all to enjoy. Check this one out as soon as you can. GBF has a spot where we regularly weed for the Red Sesbania plant, a very invasive bush - if you have a moment go to this site to see a PDF of how your participation can help (http://www.cal-ipc.org/symposia/archive/pdf/May%20sesbania.pdf)

http://www.sarariverwatch.org/

American River Parkway Foundation - The mission of this organization is to support the preservation, protection, enhancement, and appreciation of the American River Parkway. GBF partners with this organization also to control the Red Sesbania devil. http://www.arpf.org/weed.shtml

Save Auburn Ravine Salmon and Steelhead - SARSAS is trying to do with one stream, the Auburn Ravine, what must be done to all streams and rivers on the entire West coast. Make the stream navigable for anadromous fish. http://www.sarsas.org/

Cal Trout - To protect and restore wild trout, steelhead, salmon and their waters throughout California. http://caltrout.org/

Fish Bio - ISHBIO is a dedicated group of fisheries research and monitoring scientists, engineers, and technicians that specialize in counting, tracking, and analyzing fish and wildlife populations throughout the world.

THE LARGEST SELECTION OF FLY TYING PRODUCTS CAN BE FOUND AT FLY FISHING **SPECIALTIES!**

Fly Fishing Specialties is proud to stock the largest inventory of fly tying products in Northern California. Only the best fly tying products from the best brands are sold. We have everything to tie up a #32 midge to a 10/0 billfish fly.

Fly Fishing Specialties also offers fly tying classes for beginners and seasoned fly tiers. Please contact us for details.

Fly Fishing Specialties 6360 Tupelo Drive Citrus Heights, California 95621 916-722-1055

www.flyfishingspecialties.com

http://www.fishbio.com/

* Most of the explanations of each site above, I took off their sites, rather than reinvent their good intentions and deeds.

Denny Welch Attorney at Law

114 N. Sunrise Avenue. Suite B-2 Roseville, CA 95661

TRUSTS

WILLS

PROBATE

ESTATE PLANNING

916-786-2070

www.dennywelch.com



Classes and Clinics

Art Livingston, Chair, Member Education

Below is a list of clinics and classes that will be offered to members. Some have scheduled dates; the others will be scheduled shortly. If you have suggestions as to other clinics or classes, be sure to contact me and we can discuss your thoughts. Look for specifics on classes and clinics on the web site, and in future *Leader* articles.

Scheduled Clinics/Classes

Fly Tying Jam: Jim Holmes, Pete Peterson

Upcoming Clinics/Classes

Rod Building: Larry Lee

Fly Tying Basics: Casting: John Hogg

Net Building: Art Hawkins

Other Possible Clinics

Spey Casting
Swinging Flies
Steelhead/Shad Fishing
Stripper Fishing in the Delta
Map, Compass, and GPS

Date(s)

Third Tuesday Each Month (Continuing)

Ongoing
Dates TBD in the Fall
Dates TBD in the Fall
Jan, Feb, March 2012



September 2011 The Leader

The Federation of Fly Fishers Northern California/Nevada Council



Learning Center:

- · Bring your kids, learn to tie a fly with your kids
- · Both you and your kids learn to cast a fly
- · Learn about the programs for you and your kids

Fly Tying Demonstrations:

• Tips from some of the top fly tiers in the nation

Casting Demonstrations:

• FFF certified casting instructors will be there to help you

Vendors:

- · See the latest and greatest gear
- · Buy at special prices

Location:

Join Us this

John Ascuaga's Nugget . 1100 Nugget Avenue, Sparks, Nevada 89431



 For special rates go to http://www.januggetsecure.com/jump/1476/ Toll free number is 800.648.1177. Use Group code GNCCFFF





NOVICE OR PRO THIS IS THE SHOW FOR YOU!

BRING THE WHOLE FAMILY

Northern California/Nevada Council website: nccfff.org

Fly Tyer's Corner

by Bill Carnazzo

Princely Caddis Emerger

Yes, I'm on a Caddis kick. In fact, next month this column will feature a reprise of my Stick Caddis, in preparation for the Upper Sacramento outing. For the time being, though, let's consider another aspect of the life cycle of the Caddisfly: the emergent stage. Last month's fly, the Flashy Chick Caddis, represents a Caddisfly diving to the bottom to "oviposit" (entomologist's term for the egg-laying stage). Once those eggs hatch, and the insect goes through its larval and pupal stages, it will assume the form of an adult and swim to the surface, break through the surface skin, and fly away. Of course, predatory trout munch them as they swim upward, and also feast on those having trouble breaking the surface tension. The Princely Caddis Emerger was designed to suggest an emergent Caddisfly swimming to the surface. Like the Flashy Chick, I use it as a stinger at the end of my short line rig and, where possible, swing it down when the short line drift is done. In my Upper Middle Fork "laboratory" this fly, fished in that manner, has outstripped my expectations. So, crank a few of them and give them a try.

MATERIALS NEEDED

Hook: Daiichi 1260 or Spirit River's 312, size 14 Weight: 3 wraps of .015 lead-free weight at thorax

Thread: Ginger or amber 8/0

Tail: Ginger or amber maribou tuft

Abdomen: Extra small copper wire and light turkey

wing primary feather wrapped into a rope

Thorax: Ginger or amber dubbing

Wing: Amber goose biots

Hackle: Partridge Head: Thread




Steps 1 & 2

Tying Instructions:

1. Smash the hook barb. Wrap 3 turns of .015 weight at the thorax area, which will be about 2 eye-widths behind the hook eye.

Continued on Page 8



September 2011 The Leader

Fly Tyers Corner - Continued from Page 7



Step 3

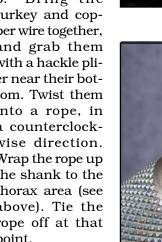


Step 5

in just ahead of the thorax just as you would the biots for a

Prince Nymph, and wrap back over them to the thorax area (in other words, to about the middle of the weight area).

- Cover the shank and weight with thread, leaving it at the back of the barb.
- Tie in a tail made with a small pinch of ginger or amber marabou; keep it sparse, and the length should be no longer than the hook shank.
- At the same spot, tie in a 3" length of extra small copper wire and a small slip of light colored turkey primary wing feather. Tie the feather in by the tip. I like to use the feathers that have a golden color to them.
- Bring the 5. turkey and copper wire together, and grab them with a hackle plier near their bottom. Twist them into a rope, in a counterclockwise direction. Wrap the rope up the shank to the thorax area (see above). Tie the rope off at that point. Cut or strip two ginger or amber biots from the stem. Tie them





Step 4



Step 6

Continued on Page 9



6.

Fly Tyers Corner - Continued from Page 8



Step 7

7. Dub a nice thorax over the weight area but leave a small amount of room behind the hook eye for the next step.

8. Tie in a small partridge feather by its tip and take a couple of wraps in front of the thorax; tie off the feather,



Step 8 Completed Fly

and smooth it rearward while wrapping a few more times in front of it. Whip finish.

Tying Tips

- 1. Step 3 is important. The marabou should be relatively sparse, and the length no longer than the shank. When "trimming" the marabou to length, do it after tying it on but don't use scissors. Pop it off to the proper length using your thumbnail and forefinger. Cutting it with scissors produces too sharp an edge.
- 2. Step 4 consists of a technique new to most tyers. When tying in the material to be wrapped with the copper wire, it is important to tie it in by the tip because when you twist the combined materials the portion nearest the hook will not twist properly (or even at all) if it is thicker than the portion attached to the hackle pliers.
- 3. The light turkey feather I use has an amber hue to it. It is a Hareline product called "Ozark Oak" turkey feathers. If you can't find that color, just substitute any light colored turkey.

This pattern is a modified form of soft hackle fly. So, as in the case of last month's fly, tie one of these gems to the end of your tippet and fish it like you would a wet fly (i.e., swing it). Alternately, tie it as a stinger to the bend of the bottom fly on a short line rig; then do a short line drift but let it swing into a wet fly swing, and....See ya on the creek.



Granite Bay Flycasters Classifieds

For Sale:

Ross Canyon Big Game 7 reel and two extra spools, reel cases, plus 3 salt water lines (SA WF 12S Intermediate; SA Wet Tip 475 Gr.; SA WF 12F). \$750 for the whole package. Everything is immaculate and like new. No problems. Bill Carnazzo

Spring Creek Guide Service 5209 Crestline Drive Foresthill CA 95631 (530) 367-5209 (H) (916) 295-9353 (C)

To place a classified ad, you must be a member in good standing of the Granite Bay Flycasters. Classified ads will run for only one issue of *The Leader*, unless the seller requests it to run longer. Submit your listing to: fstolten@comcast.net with subject line: 'GBF: Classified'. Or mail your info to: Frank Stolten, 8290 Country Lake Dr., Orangevale, CA 95662. All ads must arrive by the 15th of the month to be included in the following month's *Leader*.

September 2011 The Leader

Bridgeport Fishout — September 9 - 11



Based on several factors Bev and I decided not to have our Annual Bridgeport Fishout in May but chose to do it September 9th-11th. We have been going to Bridgeport in September for the last couple of years and find the weather to be very comfortable and rivers are wet-wadeable. The rivers and lakes have had their last fish plantings of the year. Last year we wet-waded Robinson Creek, using a 2 wt. rod with ants and it was great fun fishing.

Bridgeport is situated in the Eastern High Sierras. Historic Bridgeport Val-



ley has changed little since cattlemen, and miners discovered its grassy pastures in the 1850's. Surrounded by vast National Forest lands, the region is an unspoiled recreational playground with pristine lakes, rivers, and streams. There is good fishing in both Robinson Creek and Twin Lakes, which provides excellent fishing for large rainbow and brown trout and Northeast of Bridgeport is the East Walker River, a premier fly-fishing stream.

Bev and I will be going up to Lower Twin Lakes Campground on Monday and we have reserved campsite # 2 for the week. The campground is located approximately 10 miles southwest of Bridgeport, off of Twin Lakes Rd. Camping can be comfortable this time of year but the nights can be cool since the campground is at 6500 feet. For those who would like to fish and not camp, there are many creek side cabins, bed and breakfast inns, and motels in the area. I will put up links on the club's message board.

Directions: From Sacramento area, go to Highway 395 and go south. US Highway 395 runs through Bridgeport. At the first street in Bridgeport, (at the Gas Station) turn right on to Twin Lakes Road. Travel on the Twin Lakes Road for about 9.5 miles, then make a left turn on to South Twin Lakes Road, and go approximately 0.6 miles across the bridge. The campground is on the right.

A word to the wise: Bridgeport is famous for its HIGH gas prices. It is best to fill up in Minden or Walker.

Equipment: Float tubes, or the like, is the general method with a sinking line (intermediate to faster) on a 5 wt. Patterns seem to change year to year, but nymphs, buggers and Matukas have been fairly consistent.

For more information about lodging or RV sites contact:

Twin Lakes Resort at (760) 932-7751 Bridgeport Ranger District (760) 932-7070 Camping Reservations (800) 280-CAMP Mono Village (760) 932-7071 Doc and Al's Resort (760) 932-7051

Also see GBF's website with links.

Ken's Sporting Goods has a good selection of fishing tackle, flies and is generous with fishing tips. Fishing Guide Services are also available (760) 932-7707.

Bev and I will miss the August meeting, as we will be camping. If you are interested in coming up, post on the website or contact us at Bilh07@comcast.net - 916-771-5837

See you in Bridgeport

Bev and Bill Hagopian





Upper Sac Fishout — October 13 - 16

Fishout Notice!

Announcing signups for the annual GBF Upper Sac at Dunsmuir fishout and nymphing clinic with Bill Carnazzo scheduled for Thursday, October 13th thru Sunday the 16th.

This is the official notice for anyone interested in fishing this awesome river to sign up and book your lodging now! Fishout dates are Thursday Oct 13 through Sunday the 16th, but some come on Friday or Saturday and still have fun and get fish. There is no charge for this fishout and no limit on attendance (GBF members only, no guests please). I will organize "no host" dinners for the three nights, providing great fun and camaraderie and ample opportunity to tell big lies about huge fish. Actually, you may not have to lie!

As you may know, Fall is prime time on this world famous free stone trout stream and lodging fills up fast. It's not mandatory to attend all four days if other commitments conflict, but any participation will be rewarded with fine fishing in an exquisite locale with excellent camaraderie. You will particularly not want to miss Bill Carnazzo's famous (and free) tight-line nymphing clinic Saturday morning in the Dunsmuir city park. Bill is a professional guide, so ordinary civilians pay dearly for the benefit of Bill's instruction, which he has graciously agreed to present to GBF members gratis (you might consider an optional gratuity at your discretion). Past participants have landed nice fish on their first or second practice cast during Bill's training session with this highly effective technique.

Dunsmuir lodging and camping recommendations are listed below. We are shifting gears this year and the Dunsmuir Lodge will now be our main base of operations, and is where I will be staying. It's nicer, cleaner and quieter than the other options yet still very convenient to I5. Mention my name on booking for a 10% club discount from the rates below. The Dunsmuir Lodge is at the first Dunsmuir exit heading North, about $\frac{1}{2}$ mile on the right.

- * **Dunsmuir lodge** http://dunsmuirlodge.net/rooms/530-235-2884, Rates from \$79/single, \$89/double.
- * Cave Springs http://www.cavesprings.com/

530-235-2721 (where we used to stay), Rates from \$56/single. A bit noisy as it's right on I5.

* Sims Flat National Forest campground on Sims Rd.

http://www.forestcamping.com/dow/pacficsw/shascmp.htm#sims%20flat

- * Castle Craigs State Park off I5 http://parks.ca.gov/default.asp?page_id=454
- * For other lodging options, see: Dunsmuir area lodging or

http://www.parks.ca.gov/

All camp grounds are located about 10 miles or 10 minutes south of Dunsmuir on I5.

Please sign up by going to the GBF website message board http://gbflycasters.websitetoolbox.com/. After clicking on the Fishouts link, find the notice for this event and click Reply to indicate your interest and make any comments or ask questions. Also, please let me know if you are a new member and/or new to fly fishing (<2 yrs) or returning after years of inactivity. BE SURE TO INCLUDE YOUR EMAIL ADDRESS AND PHONE NUMBER, PREFERABLY CELL PHONE.

If you should have any difficulty registering for the message board, please email or call me for help. Each morning of the event, we will rendezvous at 8AM in the parking lot of the Dunsmuir Lodge.

A detailed agenda and fly selection info to follow via email for those who register.

Eric Palmer

ejpalmer@pacbell.net

916-987-1359 home (preferred number when I'm not on the road)

916-969-6683 cell



Granite Bay Flycasters 4120 Douglas Blvd. #306-356 Granite Bay, CA 95746-5936

Granite Bay Flycasters

Mission: The organization is dedicated to conservation of fish habitat, advancement of the art of Fly Fishing, and good sportsmanship.

Meetings: General club meetings are held on the second Thursday of each month at the Granite Bay Activities Center on the shores of Folsom Lake. For directions, check www.gbflycasters.org, or call Dennis Baker at 916-580-7639.

Doors open between 6:00 p.m. and 6:30 p.m for socializing and fly tying demonstrations. The business portion of the meeting begins at 7:00 p.m. The main program gets underway after a short refreshment break and usually involves a guest speaker and slide show, or other presentation. All meetings are open to the public and visitors are encouraged to attend.

Membership: Applications are available on-line at www.gbflycasters.org and at general meetings. Single membership: \$30; Family memberships: \$35; and youth (under 18): \$10. There is also an \$8 name badge charge for all new members. Membership is prorated throughout the year. For membership information, call John Hogg at 916-663-2051, or visit the website at www.gbflycasters.org.

The Leader: To send articles, photos, ads and other materials, please e-mail to: Frank Stolten at fstolten@comcast.net. Please put **GBF Leader** in the subject line. Deadline for materials is the 15th of each month.

Please notify if address change

Officers, Directors and Committee Chairs

President - Dennis Baker		Fishmaster			
916-580-7639	Baker0707@aol.com	Mel Odemar	916-961-4435		
VP Membership - John Ho		Fly Tying			
916-663-2051	johnhogg@sbcglobal.net	Bill Carnazzo	530-367-5209		
VP Conservation - Henry S		Paul Egan	916-640-5126		
916-434-7792	hsandigo@mac.com	Fly Tying Jam			
Secretary - John Pellegrin	1	Jim Holmes	916-967-6709		
916-989-1358	john.pellegrin@comcast.net	Golden Trout Program			
Treasurer - Corley Phillip	s	Larry Goodell	530-268-8160		
916-774-2741	corley@surewest.net	Historian			
Directors:		Warren Schoenmann	916-725-2542		
Through June, 2014 - Tor	w Fahian	Leader Editor			
916-415-9095	meritage@starstream.net	Frank Stolten	916-725-6894		
Through June, 2014 - Dua		Leader Layout			
916-293-9952	dive bum@comcast.net	Vivian Mevorah	916-408-0678		
Through June, 2013 - Tay		Librarian			
916-608-4560	tdyatesfolsom@sbcglobal.net	Kim Lloyd	916-988-3828		
	•	Steve Wilkins	916-624-0239		
Through June, 2013 - Eric 916-987-1359	ejpalmer@pacbell.net	Merchandising			
		Taylor Yates	916-608-4560		
Through June, 2012 - Doi 916-927-9824	donvansant@pacbell.net	Member Education			
	*	Art Livingston	916-722-2992		
Through June, 2012 - Tor 916-966-3471	tapettey@sbcglobal.net	Monthly Programs			
		Bill Carnazzo	530-367-5209		
Director at Large - Scott V 916-933-6844		Jim Holmes	916-967-6709		
Past President - Mike Hov	scott.vaughn68@gmail.com	Refreshments			
916-863-6795	lifeisreel@aol.com	Position Open			
910-003-0793	meisreel@aoi.com	Salmon Festival			
Committees:		Pete Peterson	916-240-1997		
Annual Dinner		Webmaster			
Dennis Baker	916-580-7639	Kent Ripley	916-797-6940		
Casting Instruction		Youth Program			
Sturmer White	916-791-2618	Position Open			
Classroom Egg Prog.					
Rick Radoff	916-624-2107				
Frank Stolten	916-725-6894	www.gbflycast	ers.org		
		0. 1			